

HIGH PERFORMANCE ENTRANCE MATTING

INTRAsystems Waterlogic

Drainable support system designed to provide optimum performance in areas of extreme traffic flow and excessive moisture ingress.




IIH

SPECIFICATION

Product Reference	INTRAsystems Waterlogic drainable matwell system	
Suitable Matting Systems	Open Construction: INTRAflex XT, INTRAflow, INTRAflow Plus, INTRAform FR	
Installation	In suitable recessed matwell area with surface of mat level with adjoining floor covering Can be customised to fit bespoke matwell bases	
Construction	High Traffic environments with high soil & moisture ingress	
	80mm deep aluminium forming profile to surround of matwell	
	Waterproof membrane or stainless steel sheet to base of recess, laid to fall with drainage outlet	
	Support profiles installed perpendicular to matting profiles, minimum 300mm centres	

PROFILE




А	22mm	1	Finished Floor surface
В	30mm	2	Recessed matwell frame
С	80mm	3	Levelling latex to matwell base
		4	Screed sub-floor
		0	


6 Drainage outlet

ENTRANCE MATTING SYSTEMS


INTRAflex XT




INTRAflow



INTRAflow Plus




INTRAform FR














INTRAsystems Waterlogic



1. Clarges Block B 2. Vintners Place 3. Clarges Block B 4. Clarges Block B 5. Clarges Block B

